

# iConnect Lab Web Portal v8 Mirth Setup Hints

The following hints are to be referred to when installing Mirth Channels and interconnectivity for Lab Web Portal (LWP).

## **HL7 SFTP Endpoint Setup**

https://localhost:8443 - Mirth Connect Administrator - (3.5.0.8232) Edit Channel - iConnect\_Result\_SFTP Mirth Connect Summary \ Source \ Destinations \ Scripts \ \_\_\_\_\_ <u>D</u>ashboard Channels Status Destination <u>♣</u> <u>U</u>sers Enabled Destination 1 & Settings Alerts Events Extensions **Channel Tasks** (2) Validate Connector Connector Type: File Writer ■ Wait for previous destination New Destination -Destination Settings Delete Destination Clone Destination Queue Messages: 

Never 

On Failure 
Always Disable Destination Advanced Queue Settings: 0 Retries Edit Filter Validate Response: Yes No Edit Transformer Edit Response Reattach Attachments: 

Yes 

No Import Connector File Writer Settings Export Connector Method: sftp ▼ Test Write Export Channel C Deploy Channel Advanced Options: Password Authentication / Hostname Checking Ask Directory: Other (\$) sftp:// build.labwebportal.com C:/inetpub/sFTPdrop/aphlweb Notifications (2) File Name: \${originalFilename} View User API Anonymous: Yes No View Client API Username: am.govind@labwebport ( Help About Mirth Connect Password: ↑ Visit mirthcorp.com Timeout (ms): 10000 Report Issue Secure Mode: 

Yes 

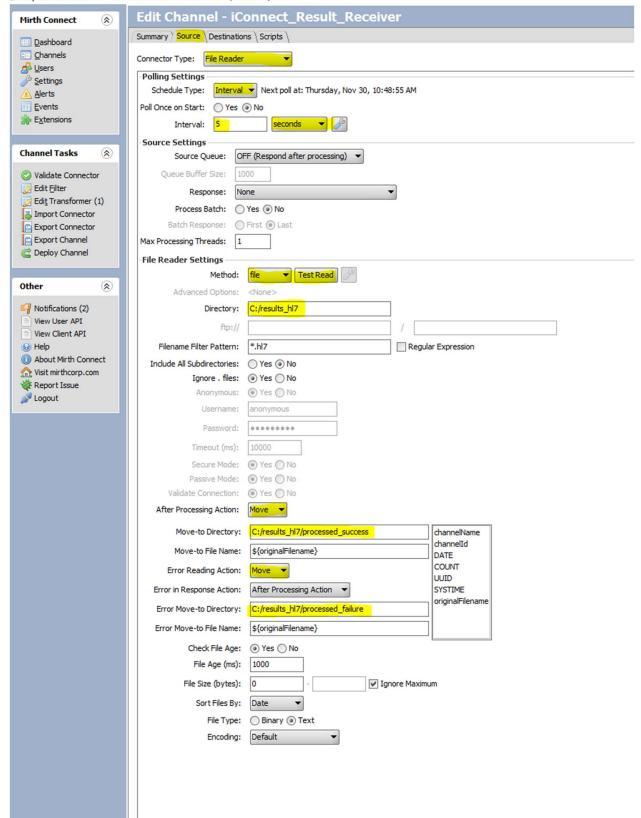
No **№** Logout Passive Mode: 
Yes 
No Validate Connection: ( Yes No File Exists: Append Overwrite Error Create Temp File: (a) Yes (C) No File Type: 

Binary 

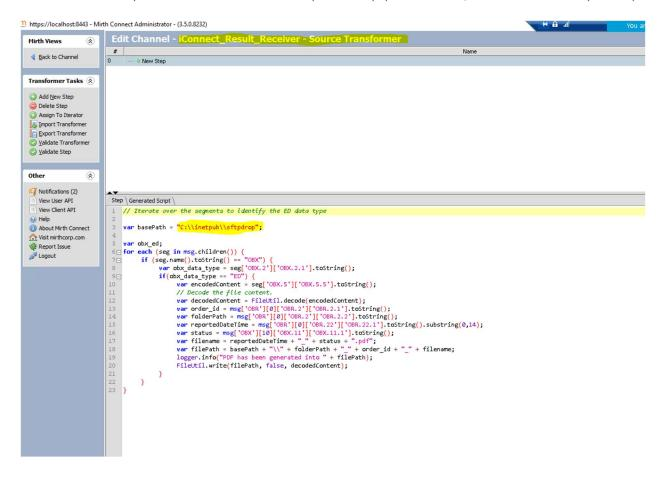
Text Encoding: Default Template: \${message.rawData}

#### **HL7** Results File Location

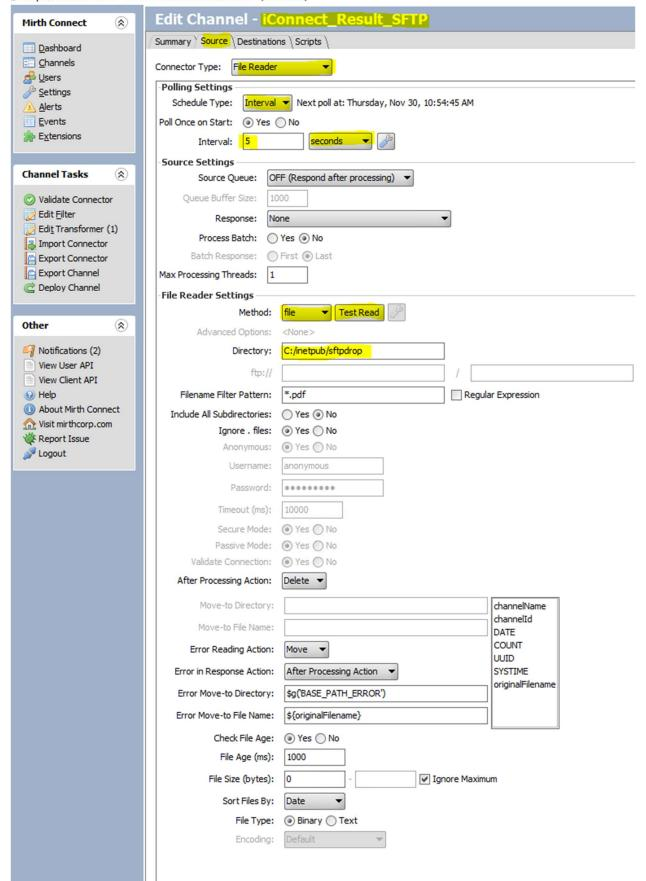
https://localhost:8443 - Mirth Connect Administrator - (3.5.0.8232)



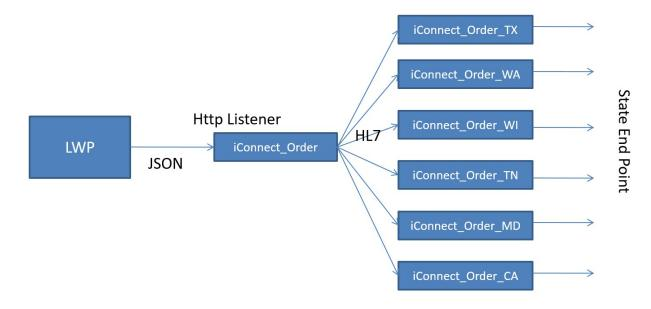
## SFTP File Drop Variable Locations (2 total) (local box, not SFTP endpoint)



https://localhost:8443 - Mirth Connect Administrator - (3.5.0.8232)



## LWP LOI Channel Flow



## LWP LRI Channel Flow

